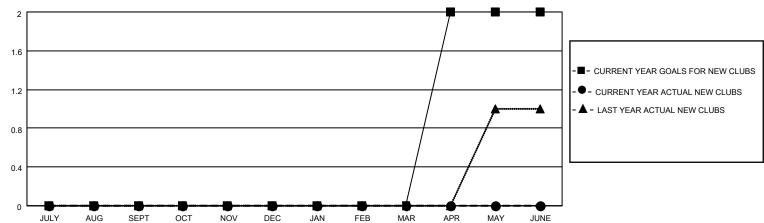
MONTHLY MEMBERSHIP PROGRESS REPORT

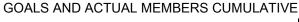
LOCATION PENNSYLVANIA

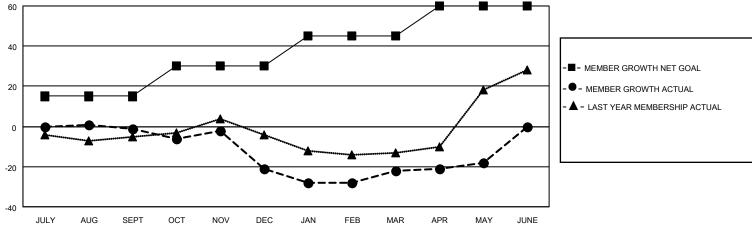
District 14 C

Clubs RESULTS FOR 2022-2023				Members RESULTS FOR 2022-2023			
JULY/AUG/SEPT	0	0	0	JULY/AUG/SEPT	15	24	24
OCT/NOV/DEC	0	0	0	OCT/NOV/DEC	15	15	35
JAN/FEB/MAR	0	0	0	JAN/FEB/MAR	15	33	33
APR/MAY/JUNE	2	0	0	APR/MAY/JUNE	15	24	20

GOALS AND ACTUAL NEW CLUBS CUMULATIVE







DROPPED CLUBS: 0		29 CLUBS OF 45 ADDED 1 OR MORE NEW MEMBERS	GENDER DISTRIBUTION		
		MORE NEW MEMBERS	MALE 829 (69.6		
			FEMALE	362 (30.39%)	
DROPPED MEMBERS			NON BINARY	0 (0.00%)	
			PREFER NOT TO ANSWER	0 (0.00%)	
DECEASED	26				
CLUB CANCELLED	0	CLICK HERE FOR CUMULATIVE	TOTAL FAMILY UNIT MEMBERS 242		
OTHER	85	MEMBERSHIP DATA			
TOTAL	111		FAMILY MEMBERS PAYING HALF DUES 124		

Results as of: 5/31/2023